LAWN CARE **SELECTING THE RIGHT SPREADER SETTING** The secret to a great looking lawn is in the application. If applied correctly our products will create an amazing, lush, green, weed and moss free lawn. However if applied incorrectly

all lawn sizes.

1. Select the spreader and 2. Select the product to use 3. You now have the spreader

taking care to read the

instructions

your size of lawn

make sure it is suitable for



SETTING



setting and the number of passes

you must apply on your lawn






















































5

2

5

9

5

14

4

NOT

AVAILABLE

12

3



5

2

8


6

4.25

4.25

4.25

6





4.5

5

7.5

NOT **SUITABLE**

FOR THIS

SPREADER

4

4

4.5

6.5

3



1

5

2

2

15

5.5

5.5

3



27

28

13

31.5

2

31.5

4

26.5

26.5











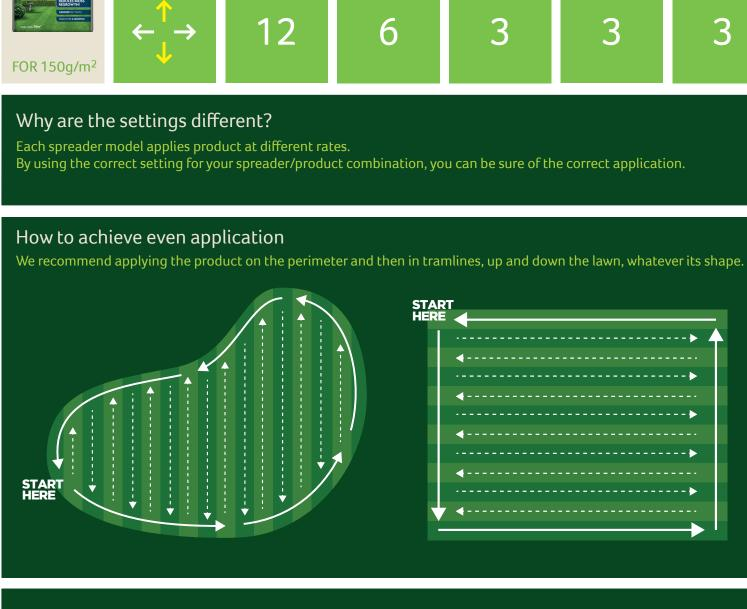




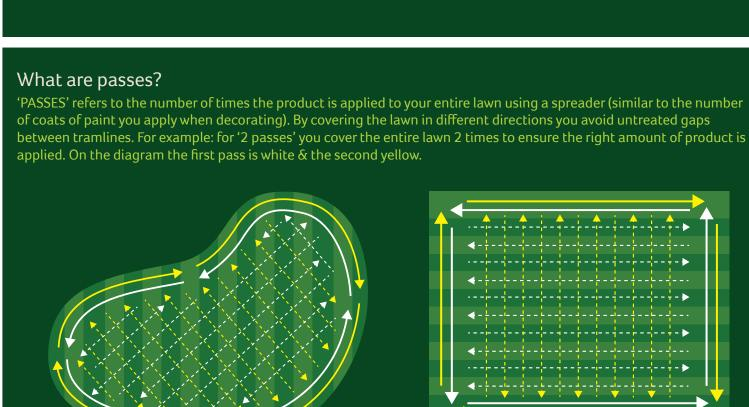

















Waste Site

care and maintenance lawns may get problems with moss and weeds. Apply the right product to remove the problem avoiding heavy infestation at a later date.

MOSS











lawn to grow more

5. MOWING

Mow once a week

to keep the weeds



stronger roots and evening out any lumps and bumps.

6. DRESSING

structure of your

lawn, developing

Apply a lawn

dressing to

improve the



Widely Reuse, SPREADER Repair or Recycle at Recycled Reuse